


SmartSolar MPPT RS 450|100 & 450|200 - Isolated

5.76 kW & 11.52 kW Solar Charge Controller with 450 V PV input

www.victronenergy.com



SmartSolar MPPT RS 450|100



Inside the SmartSolar MPPT RS 450|100

Configure and monitor with VictronConnect →

The built-in Bluetooth Smart connection allows for quick monitoring and settings adjustment.

The built-in 30-day history shows individual performance of the separate MPPT trackers.

Try the VictronConnect demo to see the full range of configuration and display options with sample data.

Ultra-fast Maximum Power Point Tracking (MPPT) Solar Charge Controller

The MPPT RS SmartSolar is a 48 V Solar charge controller with up to 450 VDC PV input and either 100 A, or 200 A output. It is used in on-grid and off-grid solar applications where maximum battery charging power is required.

Multiple independent MPPT tracking inputs

With multiple MPPT trackers, you can optimize your solar panel design for maximum performance for your specific location.

Isolated PV connections for additional safety

Full galvanic isolation between PV and battery connections provide additional overall system safety.

Wide MPPT voltage range

65 – 450 VDC PV operating range, with a 120 VDC PV startup voltage.

Light weight, efficient and quiet

Thanks to high frequency technology and a new design this powerful charger weighs only 7.9 kg for the 100 A model. In addition to this it has an excellent efficiency, low standby power, and a very quiet operation.

Display and Bluetooth

The display reads battery, and controller parameters. The parameters can be accessed with a smartphone or other Bluetooth enabled device. In addition, Bluetooth can be used to set up the system and to change settings with VictronConnect.

Solar :	1: 4*※	î
2007W		
Today	0.00 kWh	
Total	27.9 kWh	

PV Isolation resistance monitoring for peace of mind at higher voltages

The MPPT RS continuously monitors the PV array and can detect if there are faults that reduce the isolation of the panels to unsafe levels.

VE.Can and VE.Direct port

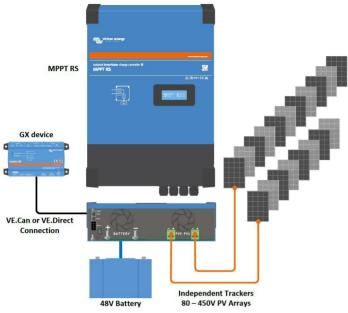
For connection to a GX device for system monitoring, data logging, and remote firmware updates. VE.Can allows for up to 25 units to be connected together in parallel and synchronize their charging.

I/O Connections

Programmable Relay, temperature sensor, auxiliary, digital input and voltage sensor connections. The remote input can accept the Victron smallBMS, and other BMS with allow-to-charge signal.





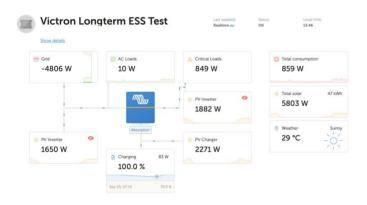


System example diagram

The 100 A MPPT RS combined with a GX device, charging a 48 V battery with 2 separate solar PV strings.

VRM Portal

When the MPPT RS is connected to a GX device with internet connection, or the GlobalLink 520 with built in 4G connectivity, you can access our free remote monitoring website (VRM). This will display all your system data in a comprehensive graphical format. Alarms can be received by e-mail.





Isolated SmartSolar MPPT RS	450 100	450 200		
CHARGER				
Battery voltage	48 V			
Rated charge current	100 A	200 A		
Maximum charge power	5.8 kW at 57.6 V	11.5 kW at 57.6 V		
Charge voltage 'absorption'	Default setting: 57,6 V (adjustable)			
Charge voltage 'float'	Default setting: 55,2 V (adjustable)			
Programmable voltage range	Minimum: 36 V Maximum: 60 V (7)			
Charge algorithm	Multi-stage adaptive (adjustable)			
Battery temperature sensor	Included			
Maximum efficiency	96 %			
Self-consumption	15 mA			
SOLAR				
Maximum DC PV voltage	450 V			
Start-up voltage	120 V			
MPPT operating voltage range	65 – 450 V ⁽¹⁾			
Number of trackers	2	4		
Max. PV operational input current	MC4 models: 1	6 A per tracker		
	Tr models: 18 A per tracker			
Max. PV short circuit current (2)	20 A per tracker			
Max. DC output charging power	4000 W per tracker 5760 W total	4000 W per tracker 11520 W total		
Maximum PV array size per tracker (3)	7200 Wp (450 V x 20 A) (3)			
PV Isolation fail level (4)	100 kΩ			
GENERAL				
Synchronised Parallel Operation	Yes, up to 25 units with VE.Can			
Programmable relay (5)	Yes			
	PV reverse polarity			
Protection	Output short circuit			
D-+ii	Over temperature			
Data communication	VE.Direct port, VE.Can port & Bluetooth (6) 2402 – 2480 MHz			
Bluetooth frequency	2402 – 2480 MHz 4dBm			
Bluetooth power	4dBm			
General purpose analogue/digital in port	gital in Yes, 2x			
Remote on-off	Yes			
Operating temperature range	-40 to +60 °C (fan assisted cooling)			
Humidity (non-condensing)	max 95 %			
ENCLOSURE				
Material & Colour	steel, blue RAL 5012			
Protection category	IP21			
Battery-connection	M8 bolts			
Power terminals PV input (-Tr version)	16 mm²			
Power terminals PV input (MC4 version)	1 pair of male and female MC4 connectors per tracker			
Weight	7,9 kg	13,7 kg		
Dimensions (h x w x d) in mm	440 x 313 x 126	487 x 434 x 146		
STANDARDS				
Safety				

MPPT operating voltage range is constrained by battery voltage - PV VOC should not exceed 8 x battery float voltage. For example, a 52,8 V float voltage results in a maximum PV VOC of 422,4 V. See product manual for further information.

Designed in The Netherlands

made in India

- 2) A higher short circuit current may damage the controller if PV array is connected in reverse polarity.
- 3) Max. 450 VOC result in appr. 360 Vmpp, therefor the maximum PV array is appr. 360 V x 20 A = 7200 Wp.
- 4) The MPPT RS will test for sufficient resistive isolation between PV+ and GND, and PV- and GND. In the event of a resistance below the threshold, the unit will stop charging, display the error, and send the error signal to the GX device (if connected) for audible and email notification.
- 5) Programmable relay which can be set for general alarm, DC under voltage or genset start/stop function. DC rating: 4 A up to 35 VDC and 1 A up to 70 VDC
- 6) The MPPT RS is currently not compatible with VE.Smart Networks.

Country of Origin

7) The Charger set-point (float and absorption) can be set to max 60 V. The output voltage at the charger terminals can be higher, due to temperature compensation as well as compensation for voltage drop over the battery cables. The maximum output current is reduced on a linear basis from full current at 60 V to 5A at 62 V. The equalization voltage can be set to max 62V, the equalization current percentage can be set to max 6%.

